



DNH AS Phone.....+ 47 35 98 56 00 Fax.....+ 47 35 98 56 10 E-mail.....dnh@dnh.no Web-Site..... www.dnh.no

DNH WW Ltd

Phone.....+ 44 1908 275 000

Fax.....+ 44 1908 275 100

E-mail.....dnh@dnh.co.uk

ENGLAND

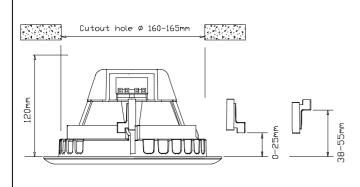
GERMAN **DNH GmbH**

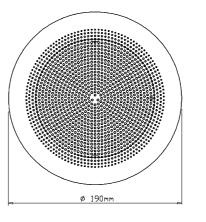
Phone... + 49 040 6569 30-0 Fax..... + 49 040 6569 30-30 E-mail.....dnh@dnh.de

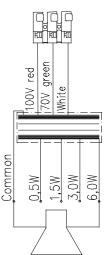
BP-560CR(T) DNH Speakers Inc

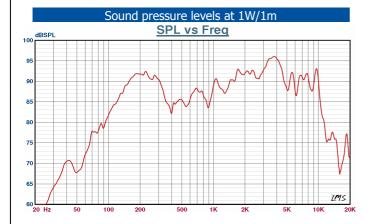
Phone......+ 1 484 494 5790 Fax.....+ 1 484 494 5793 E-mail..dnh@dnhspeakers.com

> Circuit diagram









Specifications	
Material / Color	PA ABS / RAL9010
Mounting	Hooks
Termination	Spring clamp
Weight w/transformer	0,73 kg
IP-rating	NA
Max. / min. amb. temp	90°C / -20°C
Rated / max. power	6 W / 10 W
SPL 1W/1m	88 dB
SPL rated power	95 dB
Effective freq. range	70 – 12000 Hz
Dispersion (-6dB) 1kHz / 4kHz	170° / 60°
Options	Impedances, colors, labels

Installation, Operation and Maintenance Procedures

- Install ring into the cutout hole, firm the screws connected to the three hooks clockwise until the ring is fixed to the ceiling.
- Hooks can be mounted both ways to fit the thickness of the roof, see drawing at top of the page.
- Connect cable to terminal 70V (white green) or 100V (white red).
- Turn the grill gently clockwise within the ring until it stops.
- BP-560CR(T) is designed for clean room applications.
- For optimum performance, always use the correct voltage / power and operate within the frequency limits as stated.
- Do not open loudspeaker when energized.
- This loudspeaker is supplied with a 2 year warranty against defective workmanship.